ISSN: 2278-2397

# Analysis of Women Harassment in Villages Using **CETD Matrix Modal**

S.Johnson Savarimuthu<sup>1</sup>, S.Gunalakshmi<sup>2</sup>

<sup>1,2</sup> P.G & Research Department of Mathematics, St. Joseph's college of Arts and Science (autonomous), Cuddalore, India. Email: johnson22970@gmail.com, gunalaxmi4@gmail.com

Abstract-It is commonly understood that misbehavior intends to upset .Law says ,the repeated intentional misbehavior towards women is an offensive. The main concept of this paper can find something interesting that will make us reflect on what is done by women's rights and gender equality. To solve such problem, in this paper we are interested to adopt CETD matrix.

Keywords - ATD Matrix, RTD Matrix, CETD Matrix, Women harassment.

## I. INTRODUCTION

Women within this world play an important role in society than men and in some cases, are the only family provider. Searching, reading and deepening on the subject. Sometimes we think, what is the current situation in relation to gender equality? Coincidence or causality of life. Because there is still a significant inequality, more than we imagine or think, Everywhere there is still a work to be done, there is still a children who have no access to basic education about harassment. This paper, we apply the four types of harassment by using CETD modal to find out the hump age of group of women get harassed.In final,we derived conclusion and gives suggestion based on our study.

Formula-Letμ;denotes Meanand σ;denotes Standard Deviation then using  $\mu_i$  of each  $j^{th}$  column and  $\sigma_i$  of the each  $j^{th}$  column we chose a parameter  $\alpha$  from the interval [0, 1] and the Refined time dependent matrix(RTD matrix),

Using the formula

If 
$$a_{ij} \le (\mu_j - \alpha^* \sigma_j)$$
 then  $e_{ij} = -1$  else if  $a_{ij} \in (\mu_j - \alpha^* \sigma_j, \mu_j + \alpha^* \sigma_j)$  then  $e_{ij} = 0$  else if  $a_{ij} \ge (\mu_j + \alpha^* \sigma_j)$  then  $a_{ij} = 1$ 

if  $a_{ij} \ge (\mu_j + \alpha * \sigma_j)$  then  $e_{ij} = 1$ 

We redefine the ATD matrix into the Refined time dependent fuzzy matrix for here the entries are -1,0 or 1. Now the row sum of this matrix gives the maximum age group.

# DESCRIPTION OF THE PROBLEMS

Estimation of maximum age group of women getharassed using 7×4 matrices:

In this section we apply 4 types of harassment

 $H_1$  - Psychological harassment

 $H_2$  - Sexual orientation harassment

 $H_3$  - Cyber harassment

 $H_{\scriptscriptstyle 4}$  - Workplace harassment

Table 1: Initial raw data matrix of women get harassed order

Age	$H_1$	$H_2$	$H_3$	$H_4$
10-18	7	7	9	8
19-24	8	9	8	9
25-29	9	6	7	6
30-39	7	4	6	7
40-48	8	7	5	5
49-54	6	6	6	4
55-69	2	4	3	4

Table 2: Initial ATD matrix of women get harassed order 7×4

Age	$H_1$	$H_2$	$H_3$	$H_4$
10-18	0.777	0.777	1	0.888
19-24	1.333	1.5	1.33	1.5
25-29	1.8	1.2	1.4	1.2
30-39	0.7	0.4	0.6	0.7
40-48	0.888	0.777	0.555	0.555
49-54	1	1	1	0.666
55-69	0.4	0.8	0.6	0.8

Table 3: Mean and Standard Deviation of the above given ATD matrix.

Mean	0.985	0.922	0.926
Standard deviation	0.4586	0.3529	0.3534

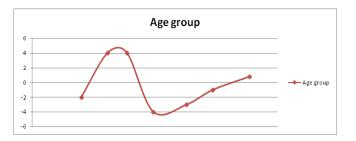
Row sum matrix

We have taken the value  $\alpha$ =0.4,  $\alpha$ =0.5 and  $\alpha$ =0.6

The RTD matrix for  $\alpha$ =0.4

0

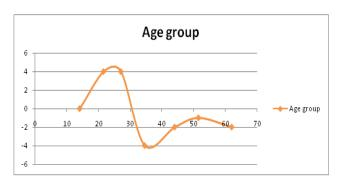
Graph 1: Interpreting maximum age group of women get harassed  $\alpha$ =0.4




ISSN: 2278-2397

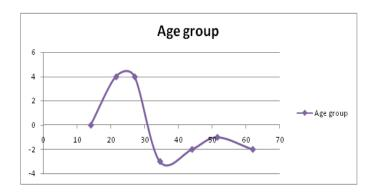
The	RTI	) ma	ıtrix_	for $\alpha$ =0.5 Row sum matrix
$\Gamma 0$	0	0	0	Γ 0 7
1	1	1	1	4
1	1	1	1	4
-1	-1	-1	-1	-4
0	0	-1	-1	-2
0	0	0	-1	-1
-1	0	-1	0	-2

Graph 2: Interpretingmaximum age group of women get harassed α=0.5

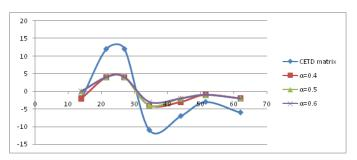




Graph 3: Interpretingmaximum age group of women get harassed α=0.6



Graph 4: Interpreting maximum age group of women getharassedfor CETD matrix



The CETD mat	trix	Row sum matrix
-1 -1 0 C	) ]	
3 3 3 3	3	12
3 3 3 3	3	12
-3 -3 -3 -2	2	-11
0 -1 -3 -3	3	-7
0 0 0 -3	3	-3
-3 0 -3 0	)	-6
L		

#### III. CONCLUSION

The harassment starts at the age of 14. The maximum age group of women get harassed between the age 21 to 27. It happens only due to the lack of awareness. Suggestions for teens: Protecting oneself by being aware of harassment. Knowledge of the law. Developing sufficient skills to handle in that situations. When teens begin to work, it should be made sure the staff knows that there is a "zero tolerance" for sex discrimination in NRCS. Be observant, notice what is going on in office and try to avoid unwanted persons. Be ready to speak up on your behalf. Children (he/she) using network, must be taught how to use and what to watch, Because many kinds of problems start here. Talk to and educate children (he/she)about harassment.

### IV. SUGGESTIONS FOR PARENTS

When teens begin to work: Atmosphere of the place ought to be checked when applying for a job; It should be noted how employees are treated. The difference between flirting (enjoyed by both parties) and harassment (unwelcome sexual comments or physical contact) must be explained. An order unrelated to the ward job must be refused; for instance, one can't be compelled by the supervisor to travel with him unless it's explicitly part of the job When being harassed by someone, she should be taught to handle the situation.

#### REFERENCES

- A. Victor Devadoss, A.Felix, "Women Teachers Affected By Stress in Chennai Schools using CETD matrix", International journal of Business Intelligents, Vol 02, October 2013 Pages: 189-195
- [2] A. Victor Devadoss, M. Clement Joe Anand, "Dimensions of Personality of Women in Chennaiusing CETD Matrix", International Journal of Computer Application, 10-17, Volume 50, No. 5, July-2012.
- [3] A. VictorDevadoss, M. Clement Joe Anandand A. Felix, "A Study on the Impact of Violent Video-Games playing among Children in Chennai using Neutrosophic Cognitive Maps (NCMs)", International Jounal of Scientific & Engineering Research, Volume 3, Issue 8, August - 2012.
- [4] A. VictorDevadoss, M. Clement Joe Anandand A. Felix, "A Study of Divorce using Combined Overlap Block Neutrosophic Cognitive Maps(COBNCMs)", International Journal of Computer Informations Systems, 32 - 54, Vol. 5, No. 1, 2012.
- [5] W. B. VasanthaKandasamy and SmarandacheFlorentin, "Analysis of social aspects of migrant labours living with HIV/AIDS using Fuzzy Theory and Neutrosophic Cognitive Maps,Xi-quan, Phoenix (2004)
- [6] W. B. VasanthaKandasamy and A. VictorDevadoss, "Some New Fuzzy Techniques", Jour. Of Inst. Of. Math. & Comp. Sci. (Math.Ser.), Vol.17, No.2, (2004), 157-160.
- W. B. VasanthaKandasamy and FlorentinSmarandache and Ilanthenral, "Special Fuzzy Matrices for Social Scientists", Printed in UnitedStates of America, 2007.
- [8] W. B. VasanthaKandasamy and FlorentinSmarandache and K. Kandasamy, "Fuzzy and Neutrosophic Analysis of Periyar's views on Untouchability", Printed in United States of America, 2005.